REVIEW Open Access



# Physical activity and sedentary time among preschoolers in centre-based childcare: a systematic review

Kathleen T. O'Brien<sup>1</sup>, Leigh M. Vanderloo<sup>2</sup>, Brianne A. Bruijns<sup>3</sup>, Stephanie Truelove<sup>3</sup> and Patricia Tucker<sup>4\*</sup>

#### **Abstract**

**Background:** Many preschoolers spend a substantial portion of their day enrolled in centre-based childcare; the amounts of physical activity and sedentary time accumulated in this environment are critical to preschoolers' ability to meet movement guidelines. The purpose of this systematic review was to provide a comprehensive overview of the objectively assessed physical activity and sedentary time of preschoolers in centre-based childcare (registration no. CRD42016033502).

**Methods:** Eight online databases were searched using terms related to physical activity, sedentary time, preschoolers and centre-based childcare. Published, peer-reviewed primary studies written in English that objectively assessed (via accelerometry) the physical activity and sedentary time of preschoolers (2-5 years) in centre-based childcare were included.

**Results:** Fifty-five studies (published 2004-2017) from 11 countries, representing 13,956 participants were included. Studies reported light physical activity (n=38) ranging from 2.94 to 29.96 mins/hr, moderate-to-vigorous physical activity (n=46) which ranged from 1.29 to 22.66 mins/hr, and total physical activity (n=42) ranging from 4.23 to 47.17 mins/hr. Sedentary time (n=47) ranged from 12.38 to 55.77 mins/hr.

**Conclusion:** Physical activity and sedentary time were highly varied and inconsistent between studies; therefore, it is difficult to determine preschoolers' true amount of physical activity and sedentary time during childcare hours. Despite this variability, preschoolers were noted to participate in high rates of sedentary time in this setting. The lack of homogeneity is an important finding in and of itself as it highlights the lack of consistency in measuring, processing, and reporting paediatric physical activity data.

Keywords: preschoolers, physical activity, sedentary time, centre-based childcare, systematic review, accelerometry

#### Introduction

Levels of physical activity and sedentary time among young children have been widely examined and discussed in the literature [1–4]. To understand the degree to which this population's activity levels are associated with health outcomes, many countries have established physical activity and sedentary behaviour guidelines for young children under 5 years [5–8]. Specific to Canada, the 24-Hour Movement Guidelines recommend participation in at least 180 minutes

of physical activity per day for children aged 1-4, including 60 minutes of energetic play (moderate-to vigorous-physical activity [MVPA]) for those 3-4 years [7]. In Canada, Australia, and New Zealand screen-viewing should not exceed more than 60 min for children 2-4 years, and those under 2 should not engage in any screen use [7]. At 5 years of age, children should engage in 60 minutes of MVPA each day, and limit recreational screen-viewing to 120 min per day [8]. These guidelines provide benchmarks for parents, public health representatives, and early childhood educators to strive to provide opportunities and support for young children to meet these recommendations.

Full list of author information is available at the end of the article



<sup>\*</sup> Correspondence: ttucker2@uwo.ca

<sup>&</sup>lt;sup>4</sup>School of Occupational Therapy, Faculty of Health Sciences, University of Western Ontario, 1201 Western Road, Elborn College, Room 2547, London N6G 1H1, Ontario, Canada

In an effort to improve the activity levels of young children, the childcare environment may be a worthwhile setting to intervene - many children are enrolled in these programs and spend a large proportion of their time therein [9, 10]. In examining this environment, a large Canadian-based study of preschoolers (n=297) found that in comparison to those attending full-day kindergarten and home-based childcare, young children enrolled in centre-based care spent the most time being sedentary at 41.62 mins/hr [2]. Similarly, Vanderloo et al. (2014) reported in their Canadian study that preschoolers in centre-based childcare (n=71) only spent 1.58 mins/hr in MVPA [11]. In contrast, Mazzucca et al. (2017) reported that children engaged in 55 minutes of MVPA per childcare day, and that physical activity levels varied between indoor and outdoor activities - a substantial variation from the results produced by Vanderloo and colleagues [12]. Young children have been reported to spend a considerable amount of time in childcare, [10] and in these venues, the rates of physical activity have been documented to be low and sedentary time high; therefore, centre-based childcare represents an ideal setting to foster participation in the recommended amount of physical activity, while undertaking efforts to discourage excessive sedentary time [13–17].

A systematic review of objectively measured physical activity and sedentary time (accelerometers only - the gold standard for this population [18]) of preschoolers' waking hours has been conducted [3]. Specifically, Hnatiuk et al. (2014) reported that the proportion of time spent in these behaviours varied greatly, ranging from 2 to 41% for MVPA and from 34 to 94% for sedentary time, as a result of differences in study design and methods of data processing [3]. Consequently, a clearer picture of young children's activity behaviours is needed, specifically in environments like childcare, where centre characteristics have been noted to be a strong influence on these behaviours [1, 19]. While a recent review by Vanderloo, Martyniuk, and Tucker (2015) explored both physical activity and sedentary time of preschoolers in home-based childcare facilities, [20] no systematic review has looked at objectively measured physical activity and sedentary time of preschoolers in centre-based childcare. With research pertaining to the centre-based childcare environment rapidly arising in physical activity literature, as well as recent improvements in activity measurement protocols, it is timely to undertake a synthesis of this work to direct future research efforts and interventions in this setting, as well as government policy. Therefore, the purpose of this study was to systematically review preschoolers' physical activity and sedentary time during centre-based childcare hours, as measured by accelerometry.

#### **Methods**

This review was registered with PROSPERO (no. CRD42016033502), and adheres to the PRIMSA statement for systematic reviews [21, 22].

#### Search Strategy

In consultation with a Health Sciences Librarian, a comprehensive search strategy was developed and used to explore young children's physical activity and sedentary time during centre-based childcare hours. Eight electronic databases were searched: CINAHL, Medline, ProQuest, PsychInfo, EMBASE, Scopus, Sport Discus, and Physical Education Index. Search terms focused on physical activity, sedentary time, preschoolers, and centre-based childcare (see Table 1 for a sample search strategy). Database searches ceased on February 10, 2017. Manual searches of four journals' (i.e., Pediatric Exercise Science, Medicine and Science in Sports and Exercise, Journal of Physical Activity and Health, and International Journal of Behavioral Nutrition and Physical Activity) "in press" or "ahead of print" sections, as well as the reference lists of included studies, were reviewed to ensure a thorough and comprehensive search was undertaken. International experts in the field of interest were also contacted to ensure all appropriate literature was captured. The search results were exported and saved in Mendeley (version 1.17.9; referencing software), where duplicates were manually deleted to establish a complete list of articles for screening.

## **Study Eligibility**

Study eligibility criteria included: 1) primary studies; 2) written in English; 3) published in a peer-reviewed journal; 4) healthy (i.e., free from chronic diseases or developmental delays) preschool children (2 to 5 years) enrolled in centre-based childcare; 5) physical activity and/or sedentary time during centre-based childcare hours measured via accelerometry; and, 6) physical activity and/or sedentary time measured for at least 3 hours on one or more days.

#### Screening for Inclusion

The titles and abstracts of all studies captured from the database searches were reviewed independently by two researchers. To ensure that all eligibility criteria were considered, reviewers used a screening form developed by the research team, and adapted from previous studies [16, 20]. The reviewers discussed conflicting views on the eligibility of an article, and a third researcher was consulted when necessary. All articles that were deemed eligible for inclusion were subsequently reviewed in their full-text form. In instances where the full-text article could not be retrieved via the university's library repository, authors were emailed directly by the research team.

**Table 1** Sample Search Strategy (EMBASE)

#	Search Term	Results	Search Type
1	preschool child/	547180	Advanced
2	"preschoolers".mp	5836	Advanced
3	toddler.mp.	7394	Advanced
4	toddlers.mp.	7518	Advanced
5	"early years".mp.	4177	Advanced
ó	"early childhood".mp.	29039	Advanced
7	"preschool-aged child".mp.	47	Advanced
3	"preschool-aged children".mp.	1616	Advanced
)	"young child".mp.	4684	Advanced
0	"young children".mp.	51507	Advanced
1	1 OR 2 OR 3 OR 4 OR 5 OR 6 OR 7 OR 8 OR 9 OR 10	1459133	Advanced
12	childcare.mp OR exp child care/	64155	Advanced
3	"childcare centre".mp.	31	Advanced
4	"centre based childcare".mp.	17	Advanced
5	"center based childcare".mp.	18	Advanced
6	"center-based childcare".mp.	18	Advanced
7	"centre-based childcare"mp.	17	Advanced
8	"day care".mp.	14895	Advanced
9	"early learning centre".mp.	1	Advanced
0	"early learning center".mp.	2	Advanced
1	physical activity.mp. OR physical activity/	155492	Advanced
2	exercise.mp.	433622	Advanced
3	movement.mp.	361251	Advanced
4	"active play".mp.	220	Advanced
5	"locomotor activity".mp.	24357	Advanced
6	"motor activity".mp.	54511	Advanced
27	"physical exertion".mp.	2798	Advanced
8	"active movement".mp.	1274	Advanced
9	"outdoor play".mp.	217	Advanced
0	outdoor time.mp.	250	Advanced
1	recess.mp.	115	Advanced
2	"sedentary behaviour".mp.	1547	Advanced
3	sedentary lifestyle/ or sedentary.mp	34250	Advanced
4	Inactive.mp.	106149	Advanced
35	stationary.mp.	57673	Advanced
6	"physical inactivity".mp.	9087	Advanced
7	"sedentary activity".mp.	597	Advanced
88	12 OR 13 OR 14 OR 15 OR 16 OR 17 OR 18 OR 19 OR 20	170150	Advanced
9	21 OR 22 OR 23 OR 23 OR 24 OR 25 OR 26 OR 27 OR 28 OR 29 OR 30 OR 31 OR 32 OR 33 OR 34 OR 35 OR 36 OR 37	1593829	Advanced
10	11 AND 38 AND 39	802	Advanced

Note: This table was originally published in a review by Truelove et al. [51] and has been reproduced here

Three researchers independently read each article in its entirety, utilizing a full-text screening form designed in advance. Discrepancies in decisions to include or exclude, as well as any concerns regarding eligibility were directed to a fourth researcher.

#### **Extraction of Data**

After the final list of included articles was established, all relevant data were extracted. The information collected via the extraction table included authors, the year of publication, the country in which the study was conducted, information regarding the sample (e.g., size, age range), the model of accelerometer used (e.g., Actical, ActiGraph, etc.), data processing decisions (e.g., wear time, epoch length, cut-points applied, etc.) and levels of physical activity (light, MVPA, total) and sedentary time reported (e.g., mins/hr, % of time, etc.).

#### **Quality Assessment**

The quality of the studies was assessed using the check-list proposed by Downs and Black [23]. All articles were assessed by two reviewers, with a third reviewer serving as an arbitrator, if necessary. For randomized controlled trials, the full checklist (27 questions) was used. A modified version of the checklist (10 questions) was applied to all other study types, and is in-line with previous research studies [24, 25]. The quality score of each article can be found in Table 2. Although not established a priori, all studies included were of high quality (i.e., scored from 21-30 using the full checklist, or 7-10 using the modified checklist) [23, 24].

#### **Data Synthesis and Analysis**

To facilitate data synthesis, all included studies were separated into distinct categories depending on the model of accelerometer used. In all instances, the mean hourly rate of physical activity (light physical activity [LPA], MVPA, total physical activity [TPA]) and sedentary time was used to allow for easy comparison between studies. If data for particular intensity levels were not provided, simple calculations were carried out on the basis of available data in the paper. For example, if TPA was not reported, authors summed time spent in LPA and MVPA to derive this final number. For each accelerometer model, the mean for each intensity level across studies was calculated. Data for each level of activity intensity were grouped and synthesized into ranges. Meta-analyses were unable to be conducted given the heterogeneity of the reported study outcomes.

#### **Results**

# **Database Searches**

After searching eight electronic databases, 10,542 articles were captured and uploaded into Mendeley. An additional

í	5	ì
١	الْ	)
,	2	5
	a.	)
	5	)
ŀ	_	-
	ă	5
	T T	5
	ž	_
	Š	5
	ī	,
	J	,
	۲	)
•	◁	
	$\geq$	5
	_	
	ď	5
	ŧ	5
	ξ	3
	$\frac{C}{a}$	)
	7	Ś
	ď	)
•	Ë	5
	Ĕ	Ś
Ċ	7	Ó
	Ç	5
-	C	5
_	Ξ	5
	2	)
	-	=
	ć	5
	v	
	۲	ز
	V	2
	ī	5
	t	j
	2	2
	$\frac{\pi}{c}$	2
(		)
_	>	`
	$\subseteq$	5
Ċ	5	í
•		ĺ
•	a	,
•	č	į
•	ī	
ı	_	•

Table 2 study Chalacteristics for included studies separated by Acceleronieter 19pe (11-33)	ומרנבוואוורא וחו	IIIcinaea staale	י אס השמשפים	אררעועו סו ווענעו	1 y Da (11-10)					
Authors (Year)	Country	Study Design	Sample Size & Age (yrs)	Average Wear-Time	Monitoring Time During Childcare	Epoch Length Cut-Points	Cut-Points	Mean Physical Activity (mins/hr)	Mean Sedentary Time (mins/hr)	Study Quality
Carson et al. (2015a) [33]	Canada	Cohort	N= 50 Age= 3-5	5.6 hr/day (SE= 0.2)	5 days of monitoring; ≥1 hr of wear-time on ≥3 days to be included	15-s	Adolph	LPA= 19.50 MVPA= 5.30 TPA= 24.80 <sup>b</sup>	35.20	<sub>5</sub> 6
Chow et al. (2016) [35]	Canada	Longitudinal	N= 69 Age= 3-5	11.4 hr/day	7 days of monitoring; 28 hr of wear-time on 21 day to be included	15-s	Puyau	$LPA = 21.30^{b}$ $MVPA = 4.40^{b}$ $TPA = 26.00^{b}$	33.48 <sup>b</sup>	7c
Copeland et al. (2016) [29]	U.S.	Cross-sectional	N= 388 Age= 4.3	8.4 hr (SD=1.2)	1 day of monitoring	15-s	Pfeiffer	$LPA = 21.40^{a}$ $MVPA = 2.40^{a}$ $TPA = 23.80^{ba}$	36.10	10°
Goldfield et al. (2016) [52]	Canada	Cluster RCT	N= 83 Age= 3-5	6.7 hr/day	5 days of monitoring; ≥4hr of wear-time on ≥2 days to be included	15-s	Adolph	LPA= 18.51 <sup>a</sup> MVPA= 4.90 <sup>a</sup> TPA= 23.43 <sup>a</sup>	36.85	27 <sup>d</sup>
Tucker et al. (2015) [2]	Canada	Cross-sectional	N= 218 Age= 2.5-5	6.8 hr/day	5 days of monitoring; ≥5 hr of wear-time on ≥3 days to be included	15-5	Pfeiffer	Not reported	41.62 (SD=3.78)	10 <sup>c</sup>
Van Cauwenberghe et al. (2012b) [38]	New Zealand	Validation	N= 49 Age= 3-4	4.9 hr/day	1 day of monitoring; ≥3 hrs of concurrent data on both devices to be included	15-s	Evenson	Not reported	30.61 <sup>b</sup>	<sub>2</sub> 6
Vanderloo & Tucker (2015) [32]	Canada	Cross-sectional	N= 101 Age= 2.5-5	5.9 hr/day	5 days of monitoring; ≥5 hr of wear-time of ≥1 day to be included	15-s	Pfeiffer	LPA=16.42 MVPA= 1.37 TPA= 17.70	42.38	10 <sup>c</sup>
Vanderloo et al. (2015) [11]	Canada	Cross-sectional	N= 71 Age= 2.5-5	6.8 hr/day	5 days of monitoring; ≥5 hr of wear-time on ≥3 days to be included	15-s	Pfeiffer	LPA = 16.78 <sup>b</sup> MVPA= 1.58 TPA= 18.36	Not reported	10 <sup>c</sup>
Vanderloo et al. (2014) [19]	Canada	Cross-sectional	N= 31 Age= 4.10	7.5 hr/day	1 day of monitoring; ≥4hr of wear-time to be included	15-s	Pfeiffer	LPA = 15.88 MVPA= 1.54 TPA= 17.42	40.64	10 <sup>c</sup>
Webster et al. (2015) [26] ActiGraph	U.S.	Cross-sectional	N = 118 Age= 2.5-5	4.3 hr/day	4 days of monitoring	15-s	Pfeiffer	$MVPA = 1.77^b$	Not reported	
Addy et al. (2014) [53]	U.S.	Cross-sectional	In-School Sample: N=199 Age 4.2	8.2 hr/day (SD=1.4)	7 days of monitoring; ≥4.9hr of wear-time on ≥4 days to be included	15-5	Pate	LPA = 5.70 MVPA= 7.50 TPA= 13.20	46.80 <sup>b</sup>	56
Alhassan et al. (2007) [27]	U.S.	RCT	N= 32 Age= 3-5	13.0 hr/day	4 full days of monitoring; School day: 8:00 a.m. to 5:00 p.m.	30-s epoch, converted to 60-s	Sirard	LPA = $2.94^{a}$ MVPA = $1.29^{a}$ TPA = $4.23^{a}$	55.77 <sup>b</sup>	25 <sup>d</sup>

F
ŏ
n
ξį
7
6
$\leq$
10
īÓ
Πí
ے
ψ
ă
$\geq$
eter
et
Ĕ
Ö
ā
<u>e</u>
ccel
Y
1
<u>6</u>
ted
ate
bai
ā
S
lies
∺
tudj
St
$\overline{\Box}$
ď)
$\nabla$
$\supseteq$
$\frac{1}{2}$
_
ō
CS
∺
ī.
ē
aci
ਕ
5
$\circ$
충
$\circ$
Stu
able 2 St
7
a
3
_ਰ
$\vdash$

lable 2 study cha	aracteristics for	r included studie	es separated by	Acceletorneter	Table 2 study characteristics for included studies separated by Accelerometer Type (n=55) (continued)	<i>(</i> r				
Authors (Year)	Country	Study Design	Sample Size & Age (yrs)	Average Wear-Time	Monitoring Time During Childcare	Epoch Length	Cut-Points	Mean Physical Activity (mins/hr)	Mean Sedentary Time (mins/hr)	Study Quality
Alhassan et al. (2012a) [54]	U.S.	Cluster RCT (pilot study)	N= 71 Age= 2.9-5	9.2 hr/day	7 days of monitoring; ≥9hr of wear-time on ≥4 days to be included	15-s	Sirard	$LPA = 9.90^{a}$ $MVPA = 4.32^{a}$ $TPA = 14.22^{a}$	45.75ª	25 <sup>d</sup>
Alhassan et al. (2012b) [55]	U.S.	Cluster RCT	N= 291 Age= 2.9-5	Not reported	5 days of monitoring; School day: 7:00am- 4:30pm	15-s	Sirard	LPA= 11.16 <sup>b</sup> MVPA = 3.84 <sup>b</sup> TPA = 15.00 <sup>b</sup>	44.52 <sup>b</sup>	25 <sup>d</sup>
Alhassan et al. (2013) [56]	U.S.	Cluster RCT (pilot study)	N= 67 Age= 2.9-5	12.2 hr/day	≥9 hr of wear-time on 15-s ≥4 days to be included	15-s	Sirard	$LPA = 9.99^{a}$ $MVPA = 4.08^{a}$ $TPA = 14.07^{a}$	46.14ª	28 <sup>d</sup>
Alhassan et al. (2016) [57]	U.S.	Cluster RCT	N= 291 Age= 4.1	6.9 hr/day	≥7.0 hrs of wear-time ≥3 days to be included	15-s epochs, converted to 60-s	Sirard	LPA= 11.55 <sup>a</sup> MVPA = 3.96 <sup>a</sup> TPA= 15.51 <sup>a</sup>	44.76ª	23 <sup>d</sup>
Annesi et al. (2013a) [58]	U.S.	Cluster RCT	N= 275 Age= 3.5-5.6	4.8 hr/day	School day: 9:15 a.m. to 2:00 p.m.	15-s	Pate	LPA= 11.44 <sup>a</sup> MVPA= 18.64 <sup>a</sup> TPA= 30.08 <sup>a</sup>	29.92ª	23 <sup>d</sup>
Annesi et al. (2013b) [59]	U.S.	Cluster RCT	N= 885 Age= 3-5	4.8 hr/day	School day: 9:15 a.m. to 2:00 p.m.	15-s	Pate	$LPA = 10.40^{a}$ $MVPA = 13.92^{a}$ $TPA = 24.33^{a}$	35.67ª	24 <sup>d</sup>
Annesi et al. (2013c) [34]	U.S.	RCT	N= 338 Age= 3-5	4.8 hr/day	School day: 9:15 a.m. to 2:00 p.m.	15-s	PA:Pate ST: Sirard	LPA=11.59 <sup>a</sup> MVPA= 19.16 <sup>a</sup> TPA= 30.75 <sup>a</sup>	29.26ª	24 <sup>d</sup>
Barbosa et al. (2016) [28]	Brazil	Cross-sectional	N= 370 Age= 5.2	Not reported	5 days of monitoring; 26 hr of wear-time to be included	1-s	Sirard	LPA= 4.38 MVPA= 1.40 TPA= 5.85	54.15	<sup>5</sup> 6
Byun et al. (2013) [60]	U.S.	Cross-sectional	N= 331 Age= 4	5.9 hr/day	5 days of monitoring; ≥4 hr of wear-time on ≥3 days to be included	15-s	Pate	Not reported	45.75	
Carson et al. (2015b) [61]	Australia	Cohort	N= 177 Age= 3-5	4.4 hr/day	7 days of monitoring; 26 hr of wear-time on 23 days to be included	15-s	Evenson	Not reported	28.68 <sup>b</sup>	<sup>5</sup> 6
Cerin et al. (2016) [62]	Australia	Observational	N= 84 Age= 3-5	11.7 hr/day	7 days of monitoring; 28 hours of wear-time on ≥1 day to be included	15-s, converted to 30-s	Pate	LPA= 22.40 <sup>b</sup> MVPA= 4.20 <sup>b</sup> TPA= 29.40 <sup>b</sup>	30.60 <sup>b</sup>	10 <sup>c</sup>
Dawson-Hahn et al. (2015) [63]	U.S.	Cross-sectional	N= 81 Age= 3-5	11.7 hr/day	≥3 hr of wear-time on ≥5 days to be included	15-s	Pate	TPA= 24.90	35.10	7 <sup>c</sup>
De Craemer et al. (2014) [36]	Belgium	Cluster RCT	N= 472 Age= 4-6	11.8 hr/day (SD=1.1)	6 days of monitoring; ≥6 hr of wear-time on ≥2 weekdays and ≥1 weekend day	15-s	Evenson	LPA= 29.04 <sup>a</sup> MVPA= 4.08 <sup>a</sup> TPA= 33.48 <sup>a</sup>	26.52ª	27 <sup>d</sup>

_	_	
	Ţ	Š
	Ī	)
	2	2
•	Ξ	5
	2	-
,	C	)
١	_	)
	_	
ĺ	_	
Į	7 \	)
	Ш	
	2	-
	_	
	۲	ζ
	⋝	Ź
ŀ	_	- '
	۰	_
	ď	)
ľ	ā	į
	Ē	
	Έ	5
	۲	5
	1	)
	ď	
	Ç	į
	$\stackrel{\smile}{\prec}$	2
	4	•
	≥	`
_	C	2
-	_	5
	ă	į
١	Darate	
	2	2
	ζ	2
	7	<u>_</u>
	7	)
	v	
	ā	)
•	=	5
	Ξ	Ś
٠	-	
	,	)
	Ç	5
_	Œ	2
	$\overline{}$	2
_	=	-
	۲	2
-	_	=
	_	-
	C	)
		Ċ
	ĭ	3
•	f	5
	$\underline{}$	)
	╁	1
	2 Terror	٠
	۲	2
	5	_
		2
(	_	)
١	_	/
_	$\geq$	`
	2	5
	Ξ	3
ĺ	5	)
•	_	
١	200	•
	4	,
•	c	5
•	ā	i

(2,22, - 2,22)	444		Cample Cian 0	00000		, 4,000 4,000	±	10 m	A C.	
Aumors (Tear)	Country	Study Design	Age (yrs)	Average Wear-Time	During Childcare	Epocn Lengin Cut-Points	Cut-Points	Activity (mins/hr)	Mean Sedentary Time (mins/hr)	Study Quality
De Craemer et al. (2016) [64]	Belgium	Cluster RCT	N= 859 Age= 3-4	11.8 hr/day (SD=1.1)	6 days of monitoring; 26 hr of wear-time on 22 weekdays and 21 weekend day	15-s	Evenson	TPA= 32.82 <sup>a</sup>	27.18ª	26 <sup>d</sup>
Erinosho et al. (2016) [65]	U.S.	Cross-sectional	N= 544 Age= 3-5	6.8 hr/day (SD=1.3)	4 days of monitoring; ≤4 hr of wear-time on t 4 days to be included	5-s converted to 15-s	ST: Evenson, PA: Pate	$LPA = 23.4^{b}$ MVPA= 5.5 TPA = 28.90 <sup>b</sup>	31.1	<sub>56</sub>
Gagné & Harnois (2013) [66]	Canada	Cross-sectional	N= 242 Age= 3-5	8.0 hr/day	4 days of monitoring; 24 hr of wear-time on 22 days to be included	15-s	Sirard	$LPA = 5.05^{b}$ $MVPA = 1.58^{b}$ $TPA = 6.63^{b}$	53.37 <sup>b</sup>	10 <sup>c</sup>
Henderson et al. (2015) [30]	U.S.	Cross-sectional	N= 389 Age= 3-5	3.33 hr (SD=0.7)	1 day of monitoring	5-5	Evenson	LPA= 29.96 <sup>b</sup> MVPA= 9.00 TPA = 30.96 <sup>b</sup>	29.82 <sup>b</sup>	<sub>96</sub>
Hinkley et al. (2016) [67]	Australia	Observational	N= 731 Age= 3-5	Not reported	8 days of monitoring; ≥50% of preschool time on ≥2 days to be included	15s	Troiano	TPA= 29.61 <sup>a</sup>	30.39ª	10 <sup>c</sup>
Jones et al. (2011) [68]	Australia	RCT	N= 150 Age= 4	Not reported	2 days of monitoring	15-s	Sirard	LPA= $21.91^{a}$ MVPA= $10.10^{a}$ TPA= $32.01^{a}$	27.99ª	25 <sup>d</sup>
Loprinzi & Trost (2010) [69]	Australia	Cross-sectional	N= 156 Age= 2-5	5.5 hr/day (SD= 0.5)	5 days of monitoring; ≥4 hr of wear-time on ≥2 days to be included	15-s	Sirard	MVPA= 9.10	Not reported	. <sub>8</sub>
Oleson et al. (2013) [70]	Denmark	Cluster RCT	N= 426 Age= 5.8	7.2 hr/day	5 days of monitoring; ≥3 hr of wear-time on ≥3 days to be included;	15-s	Evenson	MVPA= 8.16 <sup>b</sup>	Not reported	25 <sup>d</sup>
O'Dwyer et al. (2014) [71]	ž	Cross-sectional	N= 188 Age= 4-5	6 hr/day	7 days of monitoring; ≥10.3 hr of wear-time during a weekday on ≥2 weekdays School day: 9:00 a.m. to 3 p.m.	5-S	Sirard	MVPA= 4.06 <sup>ba</sup>	Not reported	10 <sup>c</sup>
O'Neill et al. (2016) [72]	U.S.	Cross-sectional	N=341 Age= 3-5	5.5 hr/day (SD=1.5)	5 days of monitoring; 26 hr of wear-time on 22 days to be included	15-s	ST: España- Romero, PA: Pate	LPA= 7.00 <sup>b</sup> MVPA= 7.10 TPA= 14.10	45.90 <sup>b</sup>	7c
Pagels et al. (2011) [73]	U.S. and Sweden	Cross-sectional	N= 55 Age= 3.4-5.7	7.2 hr/day (SD=1.2)	5 days of monitoring	15-s	Sirard	$MVPA= 2.36^{a}$ $TPA= 6.65^{a}$	54.92ª	6

2	_	_
	Ĭ	2
	d	۲
	2	ζ
•	Ē	Ξ
	S	Ξ
	Ĉ	5
(	Ĵ	)
`	_	_
1	( , , ,   )	-
i	٦,	ζ
	ĬI	ľ
	۳	_
,	È	-
	a	)
	č	Ś
	Σ	_
ŀ	-	-
	Ĺ	_
	D	ر
	'n	,
	č	
	Ξ	
	Ć	)
	ã	5
-	0	{
	7	1
	ĭ	í
	ā	1
	_	•
	2	ì
-	_	2
-	C	3
	ā	j
	≒	₹
	ij	=
	ζ	ζ
	۲	,
	S	ζ
		′
	ă	)
:	₹	ξ
	$\overline{}$	2
	Ξ	5
Ċ	7	5
_	,	ς.
	7	۱
-	7	ζ
	_	ξ
-	Ξ	_
	$\succeq$	_
	7	=
	_	_
	C	)
١	٠	-
	Y	3
	$\succeq$	4
	t	ว้
•	Ė	Í
	Φ	ر
	t	,
	ř	ź
	Ξ	Ę
	ä	2
ī	•	)
	_	)
	2	>
	C	2
	Ξ	Ş
Ċ	7	Š
`	7 0 0 0	
(	•	1
	a	J
•	ž	É
	ç	2
	π	j

Authors (Year)	Country	Study Design	Sample Size &	Average		Epoch Length Cut-Points		Mean Physical	Mean Sedentary	Study Quality
			Age (yrs)	Wear-Time				ns/hr)	Time (mins/hr)	
Pate et al. (2016) [74]	U.S.	RCT	N= 379 Age= 3-5	5.3 hr/day	5 days of monitoring; ≥3 days to be included	15-s	Pate	LPA= 7.00 <sup>a</sup> MVPA= 7.45 <sup>a</sup> TPA= 13.90 <sup>a</sup>	46.10 <sup>a</sup>	26 <sup>d</sup>
Pate et al. (2014) [75] U.S.	U.S.	Cross-sectional	N= 301 Age= 4	5.8 hr/day	5 days of monitoring; ≥4 hr of wear-time on ≥3 days to be included	15-s	ST: España- Romero PA: Pate	LPA= 7.10 <sup>a</sup> MVPA= 7.10 <sup>a</sup> TPA= 14.20 <sup>a</sup>	45.80 <sup>b</sup>	10°
Pate et al. (2004) [1]	U.S.	Cross-sectional	N= 247 Age= 3-5	4.4 hr/day (SD= 1.3)	1 to 11 days of monitoring; ≥1 hr of wear-time on ≥3 days to be included	15-s	Sirard	LPA= 10.50 <sup>a</sup> MVPA= 7.40 <sup>a</sup> TPA= 17.90 <sup>ba</sup>	42.10	10 <sup>c</sup>
Ross et al. (2013) [76]	U.S.	Cross-sectional	N= 339 Age= 3-5	Not Reported	5 days of monitoring	15-s	Pate	$LPA = 7.55^{a}$ MVPA= 7.75 <sup>a</sup> TPA= 15.30 <sup>a</sup>	44.70 <sup>b</sup>	26 <sup>d</sup>
Saunders et al. (2017) [77]	U.S.	Cross-sectional	N= 567 Age= 3-5	Not Reported	5 days of monitoring; 250 % of time in childcare on 23 days to be included	15-s	Pate	MVPA=6.80	Not reported	10 <sup>c</sup>
Schlechter et al. (2017) [78]	U.S.	Cross-sectional	N= 73 Age= 3-6	6.4 hr/day	15 days of monitoring	15-s	Van Cauwenberghe	TPA = 18.30 <sup>b</sup>	41.70 <sup>b</sup>	10 <sup>c</sup>
Schuna et al. (2016) [41]	U.S.	Cross-sectional	N= 62 Age= 3-5	5.2 hr/day	5 days of monitoring at 2 separate time points (fall and winter); ≥3 hr of wear- time on ≥2 days to be included	5-5	Pate	LPA= 16.20 <sup>a</sup> MVPA= 8.45 <sup>a</sup> MPA= 5.25 <sup>a</sup>	35.35 <sup>b</sup>	∞
Shen et al. (2013) [79]	U.S.	Cross-sectional	N= 46 Age= 3-5	6.8 hr/day	6 days of monitoring; Data collected from: 7am to 8pm	15-s	Sirard	LPA= 10.23 <sup>a</sup> MVPA= 3.58 <sup>a</sup>	46.20 <sup>b</sup>	<sub>5</sub> 6
Soini et al. (2014) [40]	Finland/ Australia	Cross-sectional	N= 121 Age= 3	10.2 hr/day	5 days of monitoring; 27.5 hr of wear-time on ≥1 childcare day and ≥1 homecare day	5-s	Pate	LPA= 18.00 <sup>ba</sup> MVPA= 8.40 <sup>ba</sup> TPA= 26.40 <sup>ba</sup>	33.60 <sup>b</sup>	10 <sup>c</sup>
Stephens et al. (2014) [80]	U.S.	Cross-sectional	N= 1,352 Age= 2-5	Not reported	1 or 2 days of monitoring	15-s, (some children w/ 60-s due to malfunction)	Pate	MVPA= 6.20 <sup>a</sup>	Not reported	96
Sugiyama et al. (2012) [81]	Australia	Cross-sectional	N= 89 Age= 3-5	6.6 hr/day	3 days of monitoring	15-s	Sirard	LPA = 7.56 <sup>b</sup> MVPA= 3.67 <sup>b</sup> TPA = 11.23 <sup>b</sup>	48.77 <sup>b</sup>	<sub>5</sub> 6
Tandon et al. (2015) [82]	U.S.	Cross-sectional	N= 98 Age= 3-5	Not reported	4 days of monitoring; School day: 9:00 a.m. to 5:00 p.m.	15-s	Pate	$LPA = 7.80^{b}$ $MVPA = 8.40^{b}$ $TPA = 16.20^{b}$	43.80 <sup>b</sup>	10°

Table 2 Study Cha	racteristics for	Included Studie	s separated by ,	Accelerometer	<b>Table 2</b> Study Characteristics for Included Studies separated by Accelerometer Type (n=55) <i>(Continued)</i>	4)				
Authors (Year)	Country	Study Design	Sample Size & Age (yrs)	Average Wear-Time	Monitoring Time During Childcare	Epoch Length Cut-Points	Cut-Points	Mean Physical Activity (mins/hr)	Mean Sedentary Time (mins/hr)	Study Quality
Vale et al. (2011) [83] Portugal	Portugal	Cross-sectional	N= 59 Age= 2-5	Not reported	4 days of monitoring	5-s	Sirard	$LPA = 6.09^b$ $MVPA = 4.52^b$ $TPA = 10.61^b$	49.39 <sup>b</sup>	7c
Vale et al. (2009) [84] Portugal	Portugal	Cross-sectional	N= 59 Age= 2-5	Not reported	5 days of monitoring; 26 hours of wear-time to be included	5-s & 60-s	Sirard	5-s epoch = MVPA = 26.46 (SD= 9.64) 60-s epoch = MVPA = 10.05 (SD= 8.43)	Not reported	76
Van Cauwenberghe et al. (2012a) [85]	Belgium	Cross-sectional (pilot study)	N= 107 Age= 4-6	7.7 hr/day	5 days of monitoring	15-s	Van Cauwenberghe	$LPA = 4.26^{b}$ MVPA = $5.25^{b}$ TPA = $9.51^{b}$	50.49 <sup>b</sup>	7c
Van Cauwenberghe et al. (2013) [86]	Belgium	Cross-sectional	N= 200 Age= 4-6.2	12.2 hr/day	4 days of monitoring; 28 hours of wear-time on ≥2 days to be included	15-s	Van Cauwenberghe	LPA= 4.20 <sup>b</sup> MVPA= 4.31 <sup>b</sup> TPA= 8.51 <sup>b</sup>	51.49 <sup>b</sup>	20
Williams et al. (2008) [87]	U.S.	Cross-sectional	N= 198 Age= 3-4	12.7 hr/day	5 days of monitoring	15-s	Pate	LPA= 19.56 <sup>b</sup> MVPA= 7.56 <sup>b</sup> TPA= 27.12 <sup>b</sup>	32.88 <sup>b</sup>	9 <sub>0</sub>
АСПНЕАВТ										
Hesketh et al. (2015) [31]	Ϋ́	Cross-sectional	N= 202 Age= 3-4	10.8 hr/day	7 days of monitoring;≥10 hr of wear-time on ≥2 days to be included	15-s	Pate	LPA= 25.49 MVPA= 22.66 TPA= 47.15	12.38	10 <sup>c</sup>
ACTIVPAL										
Ellis et al. (2016) [37] Australia	Australia	Cross-sectional N= 233 Age= 3.	N= 233 Age= 3.0-5.9	5.1 hr/day	5 days of monitoring; ≥3 hr of wear-time on ≥1 day to be included	15-s	Not applicable	TPA = 10.98	49.02	10°
Van Cauwenberghe et al. (2012b) [38]	New Zealand Validation	Validation	N= 49 Age= 3-4	4.9 hr/day	1 day of monitoring; ≥3 hrs of concurrent data on both devices to be included	15-s	Not applicable Not reported	Not reported	30.24	9

Notes: LPA light physical activity, MVPA moderate-to vigorous-intensity physical activity, TPA total physical activity, SP standard deviation, RCT randomized control trial.

a = averaged scores generated by researchers (e.g., scores between control and intervention group, scores between location, etc.).

b = calculated activity intensity based on data presented in original article (i.e., converted mins/day to mins/hr at each activity intensity based on wear-time during childcare; converted % of time to mins/hr at each activity intensity; summed LPA and MVPA to generate TPA score).

c = scored using the modified Downs & Black Checklist (out of 10 items)

d = scored using the complete Downs & Black Checklist (out of 27 items)

eight articles were retrieved after reviewing the reference lists of included studies, and three via the 'ahead of print' sections from four online journals, bringing the total number of articles to 10,553. Following the removal of duplicates and pre-screening for articles that did not focus on healthy young children, 1,274 articles underwent title and abstract screening by two independent reviewers. Subsequently, full-text review was completed for the remaining 245 articles, with 190 being excluded, leaving 55 articles to be included in the review. See Fig. 1 for the PRISMA flow diagram.

#### **Characteristics of Included Studies**

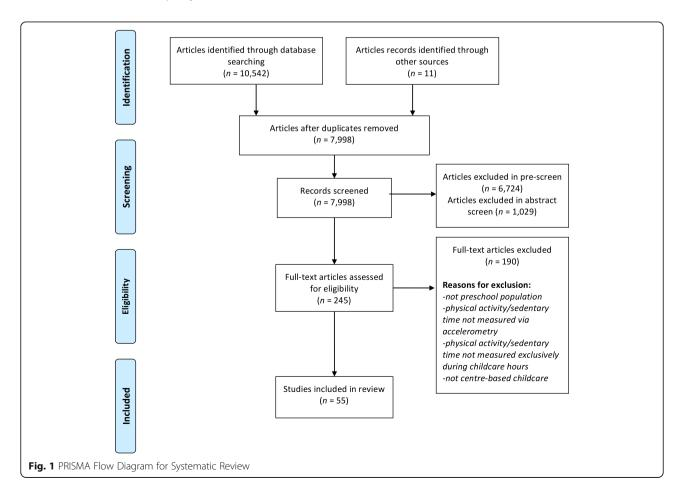
Included studies were conducted in 11 countries (United States [n=28], Canada [n=8], Australia [n=8], United Kingdom [n=2], Belgium [n=4], Denmark [n=1], Portugal [n=2], New Zealand [n=2], Sweden [n=1], Brazil [n=1] and Finland [n=1]), with one study conducted in both the United States and Sweden, and another study in both Finland and Australia. The sample size of included articles ranged from 31 to 1,352, with a mean sample size of 254 young children; the 55 included studies represented a total of 13,956 participants. Date of publication ranged from 2004 to 2017, with the majority of articles (n=32, 58.2%)

published between 2014-2017. A variety of study designs were employed, the most common being cross-sectional [n=35] and randomized controlled trial [n=14]. Both physical activity and sedentary time were measured in 43 of the studies, while the remaining 12 studies measured physical activity (n=8) or sedentary time (n=4) only. A summary of the characteristics of included studies can be found in Table 3.

A variety of accelerometer models were used (Actical [n=9], Actiheart [n=1], and ActivPAL [n=2]); however, ActiGraph was by far the most common [n=44]. Average accelerometer wear-time ranged from 4.3 [26] to 13.0 [27] hrs/day with monitoring ranging from 1 to 11 days. Most studies used a 15-s epoch, 1[28], with observations as low as 1-s and 5-s. A variety of cut-points were applied in the various studies with the most frequently adopted including Pate et al. [n=19], Sirard et al. [n=17], Pfeiffer et al. [n=6], Evenson et al. [n=7], and Van Cauwenberghe et al. [n=3]. See Table 2 for complete study characteristics and outcome data.

#### Physical Activity Prevalence Rates (LPA, MVPA, TPA)

Young children's LPA ranged from: 15.88 [19] to 21.53 [29] mins/hr (M = 18.56) for Actical accelerometers; and



**Table 3** Summary of Characteristics for Included Studies

	# of studies
Years of publication (range)	2004-2017
Sample size (# of participants per study)	31 - 1,352
Country	
United States	28
Canada	8
Australia	8
United Kingdom	2
Belgium	4
Denmark	1
Portugal	2
New Zealand	2
Sweden	1
Brazil	1
Finland	1
Study Design	
Cross-sectional	35
Randomized controlled trial	14
Cohort	2
Longitudinal	1
Validation	2
Observational	2
Accelerometer model	
Actical	9
Actiheart	1
ActivPAL	2
ActiGraph	44
Cut-points used	
Pate et al.	19
Sirard et al.	17
Pfeiffer et al.	6
Evenson et al.	7
Van Cauwenberghe et al.	3

2.94 [27] to 29.96 [30] mins/hr (M= 11.80) for ActiGraph accelerometers. The one study which used Actiheart accelerometers reported 25.49 mins/hr of LPA. [31] LPA was not reported for the studies which used ActivPAL devices.

Rates of MVPA were lower for all accelerometer types, ranging from: 1.37 [32] to 5.30 [33] mins/hr (M = 2.91) for Actical accelerometers; and 1.29 [27] to 19.16 [34] mins/hr (M = 6.67) for ActiGraph accelerometers. The one study which used Actiheart accelerometers reported 22.66 [31] mins/hr of MVPA. MVPA was not reported for the two studies which used ActivPAL devices. While observed rates of MVPA were lower than LPA, the rates

of MVPA measured via Actical were noticeably lower than those captured via ActiGraph (which produced a 17.87 mins/hr dispersion), with Actiheart accelerometer producing the highest MVPA score.

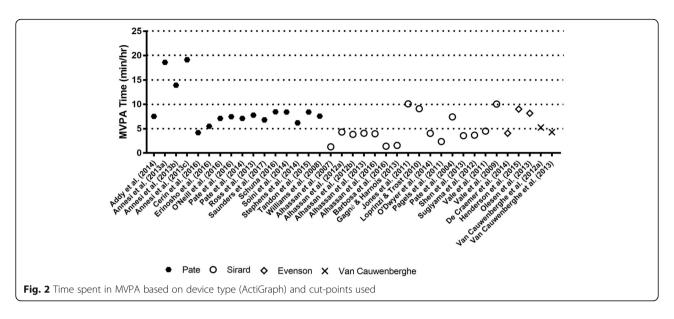
TPA accumulated by preschoolers in centre-based child-care ranged from 17.42 [19] to 26.00 [35] mins/hr (M = 21.64) for Actical accelerometers; and 4.23 [27] to 33.48 [36] mins/hr (M = 18.42) for ActiGraph accelerometers. TPA was 47.17 [31] mins/hr for the one study which used Actiheart accelerometers, and 10.98 [37] mins/hr for the study which used ActivPAL accelerometry. Figures 2 (ActiGraph) and 3 (Actical and Actiheart) illustrate the hourly rates of physical activity by applied cut-point. These figures illustrate that, generally speaking, studies that employed the same cut-points had hourly rates of MVPA that were comparable.

As 11 countries are represented across this review, activity levels were also analyzed across four geographic regions: North America, South America, Europe and South Pacific (i.e. Australia and New Zealand). Of note, only one study originated from South America (Brazil). Mean LPA was very similar between North America and Europe (13.06 and 14.51 mins/hr, respectively); however, the preschoolers in the South Pacific region seemed to have accumulated more LPA (M= 17.46 mins/hr), while those in the South American study achieved much less (4.38[28]mins/hr). In terms of mean MVPA, the North American and South Pacific regions were quite comparable (6.13 and 7.09 mins/hr, respectively). Mean MVPA across the European studies was slightly higher at 9.12 mins/hr, while the South American study was quite low in comparison (1.40 [28] mins/hr). When considering the mean TPA across studies, preschoolers in the South Pacific region appear to be the most active (M=23.27 mins/hr), followed by Europe (M=21.89 mins/hr)mins/hr), North America (M=19.57 mins/hr), and South America (5.85 [28] mins/hr).

# **Sedentary Time Prevalence Rates**

Figures 4 (ActiGraph) and 5 (Actical and Actiheart) display the hourly rates of sedentary time by cut-point applied which illustrates that studies using the same cut-points cluster together. The hourly rates of sedentary time ranged from: 30.61 [38] to 42.38 [32] mins/hr (M= 36.47) for Actical accelerometers; 26.52 [36] to 55.77 [27] mins/hr (M= 40.88) for ActiGraph accelerometers; and 30.24 [38] to 49.02 [37] mins/hr (M= 39.63) for ActivPAL accelerometers. The one study that used Actiheart accelerometers reported 12.38 [31] mins/hr of sedentary time.

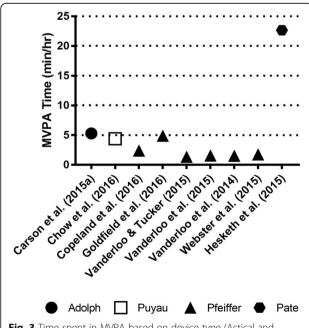
In exploring sedentary time by geographic region, North American preschoolers appeared to be much more sedentary than those from the Pacific region (41.23 versus 34.43 mins/hr). European studies reported a mean sedentary



time that was intermediate to these two regions at 38.25 mins/hr. The sole South American study reported preschoolers' sedentary time to be 54.15 [28] mins/hr.

#### Discussion

The purpose of this systematic review was to gain a clearer picture of young children's physical activity and sedentary time in centre-based childcare. This paper offers the first synthesis of objectively-measured physical activity and sedentary time in this unique setting among preschoolers. Given the dramatic increase in studies

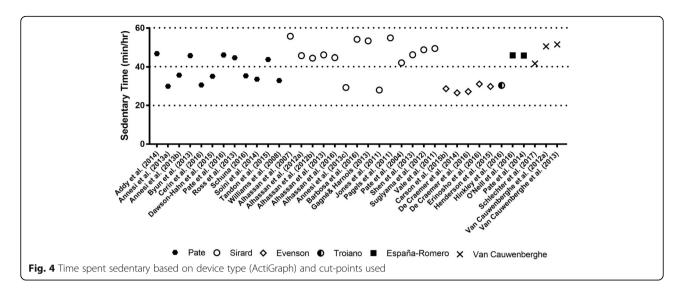


**Fig. 3** Time spent in MVPA based on device type (Actical and Actiheart) and cut-points used

conducted in this environment and with this population, coupled with the ongoing challenges of comparing studies using different accelerometers, this study provides a snapshot of current rates of physical activity and sedentary time captured in centre-based childcare.

The results are highly variable, reporting that physical activity in childcare ranged from 2.94 [27] to 29.96 [30] mins/hr for LPA; 1.29 [27] to 22.66 [31] mins/hr for MVPA; and, 4.23 [27] to 47.17 [31] mins/hr for TPA, respectively. There are a number of reasons why these wide ranges were observed, namely, the different accelerometer devices and the cut-points used. The challenge of gathering an accurate picture of activity levels in centre-based childcare is also compounded by the diversity in data collection protocols (i.e., wear time criteria; trying to gather a habitual daily activity level), the output data produced and interpreted; (i.e., mins/hr, counts/ min, %/wear time), and the variability in childcare centres (which has been shown to be a strong predictor of physical activity levels in this population [39]). With this in mind, Finn and colleagues noted that 50% of the variation in physical activity levels is a consequence of the childcare environment itself [39]; therefore, the wide ranges observed could also be a reflection of the varying quality of centre-based childcare facilities. As such, all these factors could be contributing to the varied magnitude in physical activity levels, and similarly sedentary time, observed.

Of note, 11 countries were represented in this review. Given different cultural norms and childcare practices, it is possible that geographic region may also influence inter-childcare centre variation. For example, in comparing the mean TPA reported by studies from the South Pacific region (Australia and New Zealand) versus North America, there is over 3.5 mins/hr difference in TPA



(23.27 versus 19.57 mins/hr). When extrapolating these hourly rates over a full childcare day, this difference in activity is substantial. Furthermore, Soini et al. assessed the physical activity levels of 3-year-olds in childcare in both Finland and Australia [40]. Although they did not find inter-country differences in preschoolers' activity levels, they describe various facets of the childcare centres from each country, for example structure of a typical day in childcare and its governance. Soini and colleagues also noted the ranges in outdoor temperature that were experienced

Sedentary Time (min/hr) Van Calmente to the at al. (2012). Actical Varderloo & Tucker (2015) Chometal, drei Cope and et al. (2016) Coddled et al. (2016) Adolph Puyau A Pfeiffer Pate > Evenson Fig. 5 Time spent sedentary based on device type (Actical and

Actiheart) and cut-points used

throughout their study [40]. In a review as large as this, it is important to bear in mind that differences in variable such as governance, childcare structure and environment across countries could have an impact on the variation in reported activity levels. Seasonal differences between the countries included in this review could also play a role in producing a wide range of reported activity levels, as temperature differences could affect access to outdoor playtime, which is strongly correlated with activity levels among young children [12, 41, 42].

To clarify the ongoing challenge of comparing physical activity data from different accelerometer models, a recent study explored the differences in physical activity and sedentary time among preschoolers when administering Actical and ActiGraph accelerometer protocols. Specifically, Vanderloo and colleagues found that these two widely used devices, although validated by the same research team and protocols, capture different activity levels at 15- and 60-s epoch lengths [43]. This group determined that the Actical accelerometer reported higher levels of sedentary time, while the ActiGraph device captured more physical activity [43]. Likewise, although Borghese and colleagues noted good agreement between Actical and ActiGraph accelerometers in assessing older children's MVPA levels (9-11 years), they also recognized the need to exercise caution when comparing across devices as reported activity levels are highly contingent on data reduction protocol and cut-points used [44]. These findings are supported in the current study as a greater variety of cut-points were applied in ActiGraphadopted studies, and the rates observed were much wider. In an effort to produce more comparably measured and analyzed data, and therefore, providing a more consistent representation of young children's physical activity levels, a uniform protocol for processing accelerometry data is needed.

This review confirms that interpreting preschoolers' actual physical activity levels is challenging. Though not specific to the childcare environment, similar issues with variability of results were noted by Hnatiuk et al. in their review of objectively-measured activity levels in preschoolers (as measured by accelerometers, heart rate monitoring, and direct observation) [3]. While the goal of their review was not to explore activity levels in a particular setting, like childcare, they too highlighted the measurement challenges discussed above as impeding their ability to generate a "true" consensus on physical activity levels and sedentary time of preschool-age children [3]. This lack of interpretability makes it very difficult to determine whether young children are accumulating adequate time in physical activity during childcare hours to aid them in meeting the 24-Hour Movement Guidelines adopted by many countries [5–7]. With TPA values in this review ranging from 4.23 [27] to 47.17 [31] mins/hr, and with the assumption that two-thirds of their waking hours are spent in this childcare environment, [45, 46] it is unclear whether preschoolers would attain recommended minutes of physical activity [7]. For example, using the lower limit, young children would acquire 33.84 minutes in TPA during childcare hours, while the upper end would engage in 377.12 minutes during that same timeframe. Given the 24-hour Movement Guidelines for the Early Years encourage 180 minutes of TPA per day, [7] many children would be far surpassing this expectation, while some are well below it. Estimating MVPA time in line with the guidelines (i.e., 60 minutes per day) is equally ominous as rates ranged from 11.12 to 181.29 minutes during the childcare day [8]. Bornstein and colleagues in their 2011 meta-analysis reported a rate of 42.8 minutes per day of MVPA [47]. While not specific to the childcare setting, they too highlight the need for careful consideration when interpreting physical activity levels among this population and that steps are warranted to unify accelerometer-generated physical activity data to inform unbiased and improved comparisons across studies. Though some may perceive this inability to synthesize a univariate finding from the published data as a limitation, the present authors view this as a reflection of the lack of homogeneity in measuring, processing, and reporting objective physical activity data in the literature, while also bearing in mind the impact of factors such variation in childcare centre characteristics [39].

Similar to physical activity, reported sedentary time was mixed, though much higher levels of this behaviour were registered across studies. Specifically, time spent being sedentary ranged from 12.38 [31] to 55.77 [27] mins/hr. These findings could likely be attributed to the fact that the childcare environment is oftentimes referred to as a

sedentary and/or obesogenic setting. Past work [2, 19, 48] highlight opportunities for sedentary behaviours (e.g. access to screens in childcare, etc.) as key contributors to high levels of this deleterious health behaviour. Limited outdoor space for free play and gross motor movement, combined with safety and liability concerns, may also be contributing factors worth considering. The types of sedentary behaviour may differ between geographic regions; however, this review did not measure behaviour types, as the focus was time spent in this intensity. This finding is in line with a previous review conducted by our research team in home- or family-based childcare, [20] where the results also documented low levels of physical activity and high levels of sedentary time among preschoolers. While these wide ranges are again, inhibiting a true depiction of sedentary levels among preschoolers in childcare, what is apparent is the higher rates noted, especially compared to MVPA. This has been confirmed elsewhere - Ellis et al. (2017) reported that preschoolers in childcare spend 48.4% of their time sitting, while only 19.1% in physical activity [37].

#### **Strengths and Limitations**

The study provides a comprehensive synthesis of all studies measuring physical activity and sedentary time in centre-based childcare settings. In addition to the sheer magnitude of literature included, the review has provided rates of different activity levels within the context of the primary objective measurement techniques within this population. Despite efforts to provide meaningful data regarding activity levels in childcare, via mean hourly rates separated by accelerometer brand and examined across intensities, the methodological variations adopted between studies produced wide discrepancies in activity data. As such, a primary limitation of this review is the inability to provide a consistent picture of young children's physical activity levels in childcare due to discrepancies or inconsistencies in how such data is collected and reported across published work. However, as previously discussed, this lack of clarity regarding young children's activity levels also serves as an important finding where additional work is needed to address this knowledge gap. Second, while all studies were considered "high quality" based on the Downs and Black tool, [23] this assessment could not account for accelerometry protocol approaches and subsequent reporting [49]. The adoption of consistent study protocols (i.e., use of similar accelerometers, cut-points, and data reduction techniques) could potentially allow for this conclusion to be determined, and represents an ongoing challenge in the physical activity literature. Heightened attention should be paid to ideal accelerometer wear time and time spent monitoring children during childcare, as this could affect study quality. It is difficult, for

example, to compare results of a study that monitored participants for one day in childcare with 7 hours of accelerometer wear time against a study where preschoolers were accelerometers for 5 hours each day, yet were monitored for a week. Third, only English articles were captured in this review, thus relevant studies published in other languages may have been missed. Lastly, numerous articles in this review did not report participants' TPA within their results, and though it could be calculated when adequate information was provided, reporting TPA values are important given the target outlined by current international movement guidelines [6, 7, 50].

#### Conclusion

It was difficult to ascertain a consistent representation of this population's activity levels due to inconsistencies in measurement approaches used in the literature. Factors related to childcare centre characteristics, as well as the geographical locations where the studies were conducted may also have contributed to this variation. While recognizing the disparities across included studies, it did appear that sedentary time, in comparison to MVPA, was high. Consistent and appropriate accelerometry protocols are essential to gain insight into the levels of activity and inactivity in centre-based childcare, and to help gain an accurate picture of the proportion of children meeting (or not) the new international 24-Hour Movement Guidelines. Such information could also further enable the creation and support of appropriate policies for this environment and may help to create a healthier daily experience for preschoolers.

#### Abbreviations

LPA: Light physical activity; MVPA: Moderate-to-vigorous physical activity; PRISMA: Preferred Reporting Items for Systematic Reviews and Meta-Analyses; RCT: Randomized controlled trial; TPA: Total physical activity

#### Acknowledgements

The authors would like to thank Marisa Tippett (Research and Instructional Services Librarian, University of Western Ontario) for her assistance in developing the current review's search strategy. Vanderloo was supported by the CIHR Frederick Banting and Charles Best Doctoral Research Award (2014-2016) and Fellowship Award (2017-2018); Bruijns and Truelove were supported by the Ontario Graduate Scholarship (2016-2017); and Tucker was supported by an Early Researcher Award from the Ontario Ministry of Research and Innovation.

## **Funding**

There is no funding to declare of this study.

#### Availability of data and materials

The dataset generated and analysed during the current study is available from the corresponding author on reasonable request.

#### Authors' contributions

PT and LMV conceived and designed the study and were involved with all aspects of this research. KTO, BAB, and ST led data collection and analysis. All authors assisted with the interpretation of the results. KTO and LMV drafted the manuscript, and all authors provided important intellectual contributions to the final document.

#### Ethics approval and consent to participate

This study did not require ethical approval.

#### Consent for publication

Not applicable.

#### Competing interests

The authors declare that they have no competing interests.

#### **Publisher's Note**

Springer Nature remains neutral with regard to jurisdictional claims in published maps and institutional affiliations.

#### Author details

<sup>1</sup>Department of French Studies, Faculty of Arts and Humanities, University of Western Ontario, London, Ontario, Canada. <sup>2</sup>Child Health Evaluative Sciences, The Hospital for Sick Children, Toronto, Ontario, Canada. <sup>3</sup>Health and Rehabilitation Sciences, Faculty of Health Sciences, University of Western Ontario, London, Ontario, Canada. <sup>4</sup>School of Occupational Therapy, Faculty of Health Sciences, University of Western Ontario, 1201 Western Road, Elborn College, Room 2547, London N6G 1H1, Ontario, Canada.

# Received: 11 May 2018 Accepted: 30 October 2018 Published online: 21 November 2018

#### References

- Pate RR, Pfeiffer KA, Trost SG, Ziegler P, Dowda M. Physical Activity Among Children Attending Preschools. Pediatrics. 2004;114:1258–63. https://doi.org/ 10.1542/peds.2003-1088-L.
- Tucker P, Vanderloo LM, Burke SM, Irwin JD, Johnson AM. Prevalence and influences of preschoolers' sedentary behaviors in early learning centers: a cross-sectional study. BMC Pediatr. 2015;15:128. https://doi.org/10.1186/ s12887-015-0441-5.
- Hnatiuk JA, Salmon J, Hinkley T, Okely AD, Trost S. A review of preschool children's physical activity and sedentary time using objective measures. Am J Prev Med. 2014;47(4):487–97. https://doi.org/10.1016/j. ampere.2014.05.042.
- Raustorp A, Pagels P, Boldemann C, Cosco N, Soderstrom M, Martensson F. Accelerometer measured level of physical activity indoors and outdoors during preschool time in Sweden and the United States. J Phys Act Health. 2012;9(6):801–8 doi.org/10.1123/jpah.9.6.801.
- Ministry of Health. Sit Less, Move More, Sleep Well: Active play guidelines for under-fives. 2017. Retreived from: https://www.health.govt.nz/ publication/sit-less-move-more-sleep-well-active-play-guidelines-under-fives.
- Okely AD, Ghersi D, Hesketh KD, Santos R, Loughran SP, Cliff DP, et al. A collaborative approach to adopting/adapting guidelines-The Australian 24-Hour Movement Guidelines for the early years (Birth to 5 years): an integration of physical activity, sedentary behavior, and sleep. BMC Public Health. 2017;17:869. https://doi.org/10.1186/s12889-017-4867-6.
- Tremblay MS, Chaput J-P, Adamo KB, Aubert S, Barnes JD, Choquette L, et al. Canadian 24-Hour Movement Guidelines for the Early Years (0–4 years): An Integration of Physical Activity, Sedentary Behaviour, and Sleep. BMC Public Health. 2017;17(5):874; doi.org.10.1186/s12889-017-4859-6.
- Tremblay MS, Carson V, Chaput J-P, Connor Gorber S, Dinh T, Duggan M, et al. Canadian 24-hour movement guidelines for children and youth: an integration of physical activity, sedentary behaviour, and sleep. Appl Physiol Nutr Metab. 2016;41(6 3):S311–27. https://doi.org/10.1139/apnm-2016-0151.
- Cleveland G, Forer B, Hyatt D, Japel C, Krashinsky M. New Evidence about Child Care in Canada: Use Patterns, Affordability, and Quality. IRPP Choices. 2008;14:12
- Sinha M. Child care in Canada. 2014:1–11. Retreived from: https://www150. statcan.gc.ca/n1/pub/89-652-x/89-652-x2014005-eng.pdf
- Vanderloo LM, Tucker P, Johnson AM, Burke SM, Irwin JD. Environmental Influences on Preschoolers' Physical Activity Levels in Various Early-Learning Facilities. Res Q Exerc Sport. 2015;86(4):360–70. https://doi.org/10.1080/ 02701367.2015.1053105.
- Mazzucca S, Hales D, Evenson KR, Ammerman A, Tate DF, Berry DC, et al. Physical Activity Opportunities Within the Schedule of Early Care and Education Centers. J Phys Act Health. 2018;15(2):73–81. https://doi.org/10. 1123/jpah.2017-0071.

- Bower JK, Hales DP, Tate DF, Rubin DA, Benjamin SE, Ward DS. The childcare environment and children's physical activity. Am J Prev Med. 2008; 34(1):23–9. https://doi.org/10.1016/j.amepre.2007.09.022.
- Oliver M, Schofield G, Kolt G. Physical activity in preschoolers: understanding prevalence and measurement issues. Sport Med. 2007;37(12):1045–70. https://doi.org/10.2165/00007256-200737120-00004.
- Reilly JJ. Physical activity, sedentary behaviour and energy balance in the preschool child: opportunities for early obesity prevention. Proc Nutr Soc. 2008;67(3):317–25. https://doi.org/10.1017/S0029665108008604.
- Tucker P. The physical activity levels of preschool-aged children: A systematic review. Early Child Res Q. 2008;23(4):547–58. https://doi.org/10. 1016/j.ecresq.2008.08.005.
- Ward DS, Vaughn A, McWilliams C, Hales DP. Interventions for increasing physical activity at child care. Med Sci Sports Exerc. 2010;42(3):526–34. https://doi.org/10.1249/MSS.0b013e3181cea406.
- Cliff DP, Reilly JJ, Okely AD. Methodological considerations in using accelerometers to assess habitual physical activity in children aged 0–5 years. J Sci Med Sport. 2009;12(5):557–67. https://doi.org/10.1016/j.jsams. 2008.10.008.
- Vanderloo LM, Tucker P, Johnson AM, van Zandvoort MM, Burke SM, Irwin JD. The influence of centre-based childcare on preschoolers' physical activity levels: a cross-sectional study. Int J Environ Res Public Health. 2014; 11(2):1794–802. https://doi.org/10.3390/ijerph110201794.
- Vanderloo LM, Martyniuk OJM, Tucker P. Physical and Sedentary Activity Levels Among Preschoolers in Home-Based Childcare: A Systematic Review. J Phys Act Health. 2015;12(6):879–89. https://doi.org/10.1123/jpah.2013-0483.
- Liberati A, Altman DG, Tetzlaff J, Mulrow C, Gøtzsche PC, Ioannidis JPA, et al. The PRISMA statement for reporting systematic reviews and metaanalyses of studies that evaluate health care interventions: explanation and elaboration. PLoS Med. 2009;6(7):e1000100 doi.org/10.1371/journal. pmed.1000100.
- Moher D, Shamseer L, Clarke M, Ghersi D, Liberati A, Petticrew M, et al. Preferred reporting items for systematic review and meta-analysis protocols (PRISMA-P) 2015 statement. Syst Rev. 2015;4:1. https://doi.org/ 10.1186/2046-4053-4-1.
- Downs SH, Black N. The feasibility of creating a checklist for the assessment of the methodological quality both of randomised and non-randomised studies of health care interventions. J Epidemiol Community Health. 1998; 52(6):377–84.
- Vanderloo LM. Screen-viewing among preschoolers in childcare: A systematic review. BMC Pediatr. 2014;14(205). https://doi.org/10.1186/1471-2431-14-205.
- Duch H, Fisher EM, Ensari I, Harrington A. Screen time use in children under 3 years old: A systematic review of correlates. Int J Behav Nutr Phys Act. 2013;10(102). https://doi.org/10.1186/1479-5868-10-102.
- Webster EK, Wadsworth DD, Robinson LE. Preschoolers' time on-task and physical activity during a classroom activity break. Pediatr Exerc Sci. 2015; 27(1):160–7. https://doi.org/10.1123/pes.2014-0006.
- Alhassan S, Sirard JR, Robinson TN. The effects of increasing outdoor play time on physical activity in Latino preschool children. Pediatr Obes. 2007; 2(3):153–8. https://doi.org/10.1080/17477160701520108.
- Barbosa SC, Coledam DHC, Stabelini Neto A, Elias RGM, de Oliveira AR. School environment, sedentary behavior and physical activity in preschool children. Rev Paul Pediatr. 2016;34(3):301–8. https://doi.org/10. 1016/j.rppede.2016.02.003.
- Copeland KA, Khoury JC, Kalkwarf HJ. Child Care Center Characteristics Associated With Preschoolers' Physical Activity. Am J Prev Med. 2016;50(4): 470–9. https://doi.org/10.1016/j.amepre.2015.08.028.
- Henderson KE, Grode GM, O'Connell ML, Schwartz MB. Environmental factors associated with physical activity in childcare centers. Int J Behav Nutr Phys Act. 2015;12(43). https://doi.org/10.1186/s12966-015-0198-0.
- Hesketh KR, Griffin SJ, van Sluijs EMF. UK Preschool-aged children's physical activity levels in childcare and at home: a cross-sectional exploration. Int J Behav Nutr Phys Act. 2015;12(123). https://doi.org/10. 1186/s12966-015-0286-1.
- Vanderloo LM, Tucker P. Weekly trends in preschoolers' physical activity and sedentary time in childcare. Int J Environ Res Public Health. 2015;12(3):2454– 64. https://doi.org/10.3390/ijerph120302454.
- Carson V, Clark D, Ogden N, Harber V, Kuzik N. Short-Term Influence of Revised Provincial Accreditation Standards on Physical Activity, Sedentary Behavior, and Weight Status in Alberta, Canada Child Care Centers. Early Child Educ J. 2015;43(6):459–65. https://doi.org/10.1007/s10643-015-0688-3.

- Annesi JJ, Smith AE, Tennant GA. Effects of the Start For Life treatment on physical activity in primarily African American preschool children of ages 3– 5 years. Psychol Health Med. 2013;18(3):300–9. https://doi.org/10.1080/ 13548506.2012.712704.
- Chow AF, Leis A, Humbert L, Muhajarine N, Engler-Stringer R. Healthy Start–Départ Santé: A pilot study of a multilevel intervention to increase physical activity, fundamental movement skills and healthy eating in rural childcare centres. Can J Public Heal. 2016;107(3):312–8. https://doi.org/10.17269/cjph.107.5279.
- De Craemer M, De Decker E, Verloigne M, De Bourdeaudhuij I, Manios Y, Cardon G. The effect of a kindergarten-based, family-involved intervention on objectively measured physical activity in Belgian preschool boys and girls of high and low SES: the ToyBox-study. Int J Behav Nutr Phys Act. 2014; 11(38). https://doi.org/10.1186/1479-5868-11-38.
- Ellis YG, Cliff DP, Janssen X, Jones RA, Reilly JJ, Okely AD. Sedentary time, physical activity and compliance with IOM recommendations in young children at childcare. Prev Med reports. 2017;7:221–6. https://doi.org/10. 1016/j.pmedr.2016.12.009.
- Van Cauwenberghe E, Wooller L, Mackay L, Cardon G, Oliver M. Comparison of Actical and activPAL measures of sedentary behaviour in preschool children. J Sci Med Sport. 2012;15(6):526–31. https://doi.org/ 10.1016/j.jsams.2012.03.014.
- Finn K, Johannsen N, Specker B. Factors associated with physical activity in preschool children. J Pediatr. 2002;140(1):81–5. https://doi.org/10. 1067/mpd.2002.120693.
- Soini A, Watt A, Tammelin T, Soini M, Sääkslahti A, Poskiparta M. Comparing the physical activity patterns of 3-year-old Finnish and Australian children during childcare and homecare days. Balt J Heal Phys Act. 2014;6(3):171–82. https://doi.org/10.2478/bjha-2014-0015.
- Schuna JM, Liguori G, Tucker JTJ. Seasonal Changes in Preschoolers' Sedentary Time and Physical Activity at Childcare. Int J Child Heal Nutr. 2016;5:17–24. https://doi.org/10.6000/1929-4247.2016.05.01.3.
- Baranowski T, Thompson WO, Durant RH, Baranowski J, Puhl J. Observations on physical activity in physical locations: Ager gender, ethnicity, and month effects. Res Q Exerc Sport. 1993;64(2):127–33. https://doi.org/10.1080/ 02701367.1993.10608789.
- Vanderloo LM, Di Cristofaro NA, Proudfoot NA, Tucker P, Timmons BW. Comparing the Actical and ActiGraph Approach to Measuring Young Children's Physical Activity Levels and Sedentary Time. Pediatr Exerc Sci. 2016;28(1):133–42. https://doi.org/10.1123/pes.2014-0218.
- Borghese MM, Tremblay MS, Leblanc AG, Leduc G, Boyer C, Chaput JP. Comparison of ActiGraph GT3X + and Actical accelerometer data in 9 – 11year-old Canadian children. J Sports Sci. 2017;35(6):517–24. https://doi.org/ 10.1080/02640414.2016.1175653.
- Snyder TD, Hoffman CM. Digest of Education Statistics 2001. 2002. Retrieved from: https://nces.ed.gov/pubs2002/2002130.pdf
- 46. Bushnik T. Children and Youth Research Paper Series: Child Care in Canada. 2006.
- Bornstein DB, Beets MW, Byun W, Mciver K. Accelerometer-derived physical activity levels of preschoolers: A meta-analysis. J Sci Med Sport. 2011;14(6): 504–11. https://doi.org/10.1016/j.jsams.2011.05.007.
- Gubbels JS, Kremers SPJ, van Kann DHH, Stafleu A, Candel MJJM, Dagnelie PC, et al. Interaction between physical environment, social environment, and child characteristics in determining physical activity at child care. Health Psychol. 2011;30(1):84–90. https://doi.org/10.1037/a0021586.
- Montoye AHK, Moore RW, Bowles HR, Korycinski R, Pfeiffer KA. Reporting accelerometer methods in physical activity intervention studies: a systematic review and recommendations for authors. Br J Sport Med 2016;0: 1–10; doi:https://doi.org/10.1136/bjsports-2015-095947.
- Department of Health Physical Activity Health Improvement and Protection. Start Active, Stay Active. A report on physical activity for health from the four home countries' Chief Medical Officers. 2011. Retrieved from: https://assets.publishing.service.gov.uk/government/uploads/system/uploads/ attachment\_data/file/216370/dh\_128210.pdf
- Truelove S, Bruijns BA, Vanderloo LM, O'Brien KT, Johnson AM, Tucker P. Physical activity and sedentary time during childcare outdoor play sessions: A systematic review and meta-analysis. Prev Med. 2018;108:74–85. https://doi.org/10.1016/j.ypmed.2017.12.022.
- Goldfield GS, Harvey ALJ, Grattan KP, Temple V, Naylor P-J, Alberga AS, et al. Effects of child care intervention on physical activity and body composition. Am J Prev Med. 2016;51(2):225–31. https://doi.org/10.1016/ i.amepre.2016.03.024.

- Addy CL, Trilk JL, Dowda M, Byun W, Pate RR. Assessing preschool children's physical activity: how many days of accelerometry measurement. Pediatr Exerc Sci. 2014;26(1):103–9. https://doi.org/10.1123/pes.2013-0021.
- Alhassan S, Nwaokelemeh O, Ghazarian M, Roberts J, Mendoza A, Shitole S. Effects of Locomotor Skill Program on Minority Preschoolers' Physical Activity Levels. Pediatr Exerc Sci. 2012;24(3):435–49. https://doi.org/10.1123/pes.24.3.435.
- Alhassan S, Nwaokelemeh O, Mendoza A, Shitole S, Whitt-Glover MC, Yancey AK. Design and baseline characteristics of the Short bouTs of Exercise for Preschoolers (STEP) study. BMC Public Health. 2012;12(582). https://doi.org/10.1186/1471-2458-12-582.
- Alhassan S, Nwaokelemeh O, Lyden K, Goldsby T, Mendoza A. A Pilot Study to Examine the Effect of Additional Structured Outdoor Playtime on Preschoolers' Physical Activity Levels. Child Care Pract. 2013;19(1):23–35. https://doi.org/10.1080/13575279.2012.712034.
- Alhassan S, Nwaokelemeh O, Mendoza A, Shitole S, Puleo E, Pfeiffer KA, et al. Feasibility and Effects of Short Activity Breaks for Increasing Preschool-Age Children's Physical Activity Levels. J Sch Health. 2016;86(7):526–33. https://doi.org/10.1111/josh.12403.
- Annesi JJ, Smith AE, Tennant G. Cognitive-behavioural physical activity treatment in African-American pre-schoolers: effects of age, sex, and BMI. J Paediatr Child Health. 2013;49(2):E128–32. https://doi.org/10.1111/jpc.12082.
- Annesi JJ, Smith AE, Tennant GA. Effects of a cognitive-behaviorally based physical activity treatment for 4- and 5-year-old children attending US preschools. Int J Behav Med. 2013;20(4):562–6. https://doi.org/10.1007/s12529-013-9361-7.
- Byun W, Blair SN, Pate RR. Objectively measured sedentary behavior in preschool children: comparison between Montessori and traditional preschools. Int J Behav Nutr Phys Act. 2013;10(2). https://doi.org/10.1186/ 1479-5868-10-2.
- Carson V, Salmon J, Crawford D, Hinkley T, Hesketh KD. Longitudinal levels and bouts of objectively measured sedentary time among young Australian children in the HAPPY study. J Sci Med Sport. 2016;19(3):232–6. https://doi. org/10.1016/j.jsams.2015.01.009.
- Cerin E, Baranowski T, Barnett A, Butte N, Hughes S, Lee RE, et al. Places where preschoolers are (in) active: an observational study on Latino preschoolers and their parents using objective measures. Int J Behav Nutr Phys Act. 2016;13(29). https://doi.org/10.1186/s12966-016-0355-0.
- Dawson-Hahn EE, Fesinmeyer MD, Mendoza JA. Correlates of physical activity in Latino preschool children attending Head Start. Pediatr Exerc Sci. 2015;27(3):372–9. https://doi.org/10.1123/pes.2014-0144.
- 64. De Craemer M, De Decker E, Verloigne M, De Bourdeaudhuij I, Manios Y, Cardon G, et al. The effect of a cluster randomised control trial on objectively measured sedentary time and parental reports of time spent in sedentary activities in Belgian preschoolers: the ToyBox-study. Int J Behav Nutr Phys Act. 2016;13(1). https://doi.org/10.1186/s12966-015-0325-y.
- Erinosho T, Hales D, Vaughn A, Mazzucca S, Ward DS. Impact of Policies on Physical Activity and Screen Time Practices in 50 Child-Care Centers in North Carolina. J Phys Act Health. 2016;13(1):59–66. https://doi.org/10.1123/ jpah.2014-0467.
- Gagné C, Harnois I. The contribution of psychosocial variables in explaining preschoolers' physical activity. Heal Psychol. 2013;32(6):657–65. https://doi. org/10.1037/a0031638.
- Hinkley T, Salmon J, Crawford D, Okely AD, Hesketh KD. Preschool and childcare center characteristics associated with children's physical activity during care hours: an observational study. Int J Behav Nutr Phys Act. 2016; 13(117). https://doi.org/10.1186/s12966-016-0444-0.
- Jones RA, Riethmuller A, Hesketh K, Trezise J, Batterham M, Okely AD. Promoting fundamental movement skill development and physical activity in early childhood settings: a cluster randomized controlled trial. Pediatr Exerc Sci. 2011;23(4):600–15. https://doi.org/10.1123/pes.23.4.600.
- Loprinzi PD, Trost SG. Parental influences on physical activity behavior in preschool children. Prev Med. 2010;50(3):129–33. https://doi.org/10.1016/j. vpmed.2009.11.010.
- Olesen LG, Kristensen PL, Korsholm L, Froberg K. Physical activity in children attending preschools. Pediatrics. 2013;132(5):e1310–8. https://doi.org/10. 1542/peds.2012-3961.
- O'Dwyer M, Fairclough SJ, Ridgers ND, Knowles ZR, Foweather L, Stratton G. Patterns of objectively measured moderate-to-vigorous physical activity in preschool children. J Phys Act Heal. 2014;11(6):1233–8. https://doi.org/10. 1123/joah.2012-0163.

- O'Neill JR, Pfeiffer KA, Dowda M, Pate RR. In-school and Out-of-school Physical Activity in Preschool Children. J Phys Act Health. 2016;13(6):606–10. https://doi.org/10.1123/jpah.2015-0245.
- Pagels P, Boldemann C, Raustorp A. Comparison of pedometer and accelerometer measures of physical activity during preschool time on 3-to 5-year-old children. Acta Paediatr. 2011;100(1):116–20. https://doi.org/10. 1111/j.1651-2227.2010.01962.x.
- Pate RR, Brown WH, Pfeiffer KA, Howie EK, Saunders RP, Addy CL, et al. An intervention to increase physical activity in children: a randomized controlled trial with 4-year-olds in preschools. Am J Prev Med. 2016;51(1): 12–22. https://doi.org/10.1016/j.amepre.2015.12.003.
- Pate RR, O'Neill JR, Byun W, McIver KL, Dowda M, Brown WH. Physical activity in preschool children: comparison between Montessori and traditional preschools. J Sch Health. 2014;84(11):716–21. https://doi.org/10. 1111/josh.12207.
- Taverno Ross S, Dowda M, Saunders R, Pate R. Double Dose: The Cumulative Effect of TV Viewing at Home and in Preschool on Children's Activity Patterns and Weight Status. Pediatr Exerc Sci. 2013;25(2):262–72. https://doi.org/10.1123/pes.25.2.262.
- Saunders RP, Pfeiffer K, Brown WH, Howie EK, Dowda M, O'Neill JR, et al. Evaluating and Refining the Conceptual Model Used in the Study of Health and Activity in Preschool Environments (SHAPES) Intervention. Heal Educ Behav. 2017;44(6):876–84. https://doi.org/10.1177/1090198116686334.
- Schlechter CR, Rosenkranz RR, Fees BS, Dzewaltowski DA. Preschool daily patterns of physical activity driven by location and social context. J Sch Health. 2017;87(3):194–9. https://doi.org/10.1111/josh.12486.
- Shen B, Alexander G, Milberger S, Jen K-LC. An exploratory study of seasonality and preschoolers' physical activity engagement. J Phys Act Health. 2013;10(7):993–9. https://doi.org/10.1123/jpah.10.7.993.
- Stephens RL, Xu Y, Lesesne CA, Dunn L, Kakietek J, Jernigan J, et al. Relationship Between Child Care Centers' Compliance With Physical Activity Regulations and Children's Physical Activity, New York City, 2010. Prev Chronic Dis. 2014;11(E179). https://doi.org/10.5888/pcd11.130432.
- Sugiyama T, Okely AD, Masters JM, Moore GT. Attributes of child care centers and outdoor play areas associated with preschoolers' physical activity and sedentary behavior. Environ Behav. 2012;44(3):334–49. https:// doi.org/10.1177/0013916510393276.
- Tandon PS, Saelens BE, Christakis DA. Active play opportunities at child care. Pediatrics. 2015;135(6):e1425–31. https://doi.org/10.1542/peds.2014-2750.
- 83. Vale S, Santos R, Silva P, Soares-Miranda L, Mota J. Relationship of objective measurement of physical activity during school hours and BMI in preschool children. Int J Pediatr Obes. 2011;6(2):37–8l. https://doi.org/10.3109/17477166.2011.613663.
- Vale S, Santos R, Silva P, Soares-Miranda L, Mota J. Preschool children physical activity measurement: Importance of epoch length choice. Pediatr Exerc Sci. 2009;21(4):413–20. https://doi.org/10.1123/pes.21.4.413.
- Van Cauwenberghe E, De Bourdeaudhuij I, Maes L, Cardon G. Efficacy and feasibility of lowering playground density to promote physical activity and to discourage sedentary time during recess at preschool: a pilot study. Prev Med. 2012;55(4):319–21. https://doi.org/10.1016/j.ypmed.2012.07.014.
- Van Cauwenberghe E, De Craemer M, De Decker E, De Bourdeaudhuij I, Cardon G. The impact of a teacher-led structured physical activity session on preschoolers' sedentary and physical activity levels. J Sci Med Sport. 2013;16(5):422–6. https://doi.org/10.1016/j.jsams.2012.11.883.
- Williams HG, Pfeiffer KA, O'Neill JR, Dowda M, McIver KL, Brown WH, et al. Motor skill performance and physical activity in preschool children. Obesity. 2008;16(6):1421–6. https://doi.org/10.1038/oby.2008.214.

#### Ready to submit your research? Choose BMC and benefit from:

- fast, convenient online submission
- thorough peer review by experienced researchers in your field
- rapid publication on acceptance
- support for research data, including large and complex data types
- gold Open Access which fosters wider collaboration and increased citations
- maximum visibility for your research: over 100M website views per year

## At BMC, research is always in progress.

Learn more biomedcentral.com/submissions

